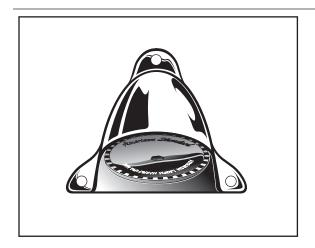
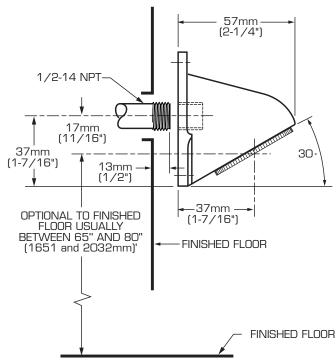


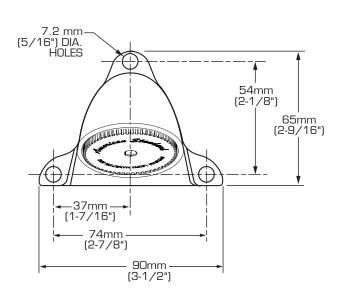
INSTITUTIONAL SHOWERHEAD



MODEL NUMBER:

- ☐ 1660.243 Institutional Showerhead, 2.0 gpm
- 1660.244 Institutional Showerhead, 1.5 gpm





GENERAL DESCRIPTION:

Wall-mounted showerhead. Vandal-resistant cast brass construction. Includes pressure-compensating flow control device.

PRODUCT FEATURES:

- · Wall mounted institutional showerhead
- Solid brass construction
- Vandal resistant mounting
- Pressure compensating flow control

5 Year Warranty: 5 year limited warranty for commercial installations.

SUGGESTED SPECIFICATION:

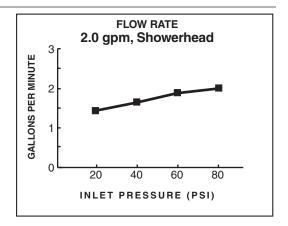
Wall-mounted showerhead. Shall feature vandal-resistant cast brass construction. Shall also feature pressure-compensating flow control device. Fitting shall be American Standard Model # 1660.24__.

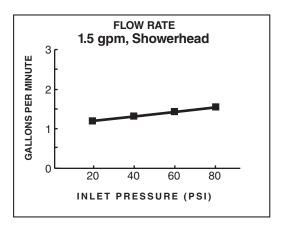
INSTITUTIONAL SHOWERHEAD

CODES AND STANDARDS

Install as required to comply with local code requirements.

ASME A112.18.1 CSA 125





		Finish
Product		Polished Chrome
Number	Description	002
1660.243	Institutional Showerhead, 2.0 gpm	
1660.244	Institutional Showerhead, 1.5 gpm	

© 2012 AS America Inc. 4/12